

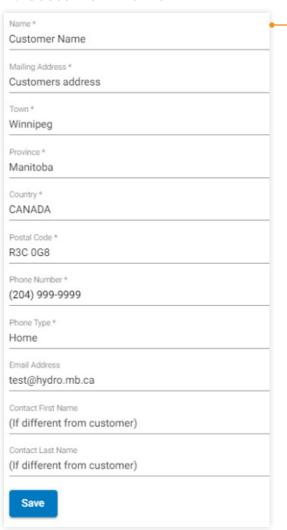
ePermit Quick Reference Guide Residential Contractor

$\boldsymbol{\smallfrown}$	•	<u>e</u> n	te
U	 L.	-	1.3

Crea	ting new permit ······ pâ	2
	 Customer Profile Service Location Details Fee Schedule Summary 	
Mana	aging your permitsps	5
	Homepage Permit Menu Inspections	

Creating a new permit

1. Customer Profile

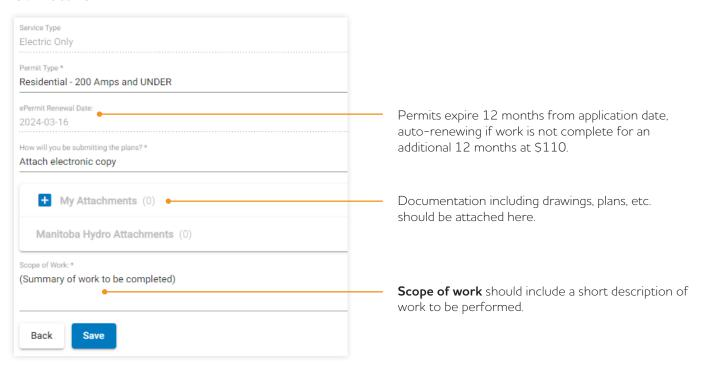


Include all information on the customer who is having the electrical work completed. The customer may have a different contact for the permit.

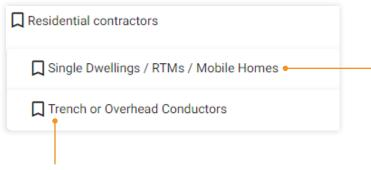
2. Service Location



3. Details



4. Fee Schedule



Trench or Overhead Conductors

Underground or overhead conductors

New single dwellings

Service, rough-in and final inspection of new single dwelling including:

- Main living area
- Lower level
- Attached/ detached garages/ outbuildings
- Electrical service (separate charge)
- Pool/ hot tub/ spa

RTM wiring at building site

Inspection where the RTM is assembled

RTM wiring at permanent site

Inspection where the RTM is placed

Connection of a Mobile Home or RTM

Connection of RTM to service

Service Additions and Alterations

Additions or alterations or reconnection of existing services that have been disconnected less than 6 months.

Electrical equipment and devices

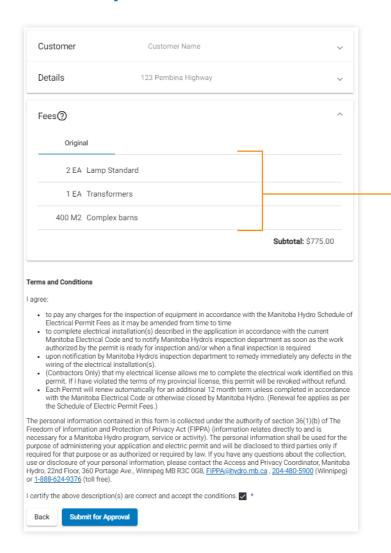
Installation of new electrical equipment as listed

Alterations, additions, garages, outbuildings

Includes the modification of existing electrical including:

- Renovation of existing single dwellings
- Addition of new garages or outbuildings

5. Summary

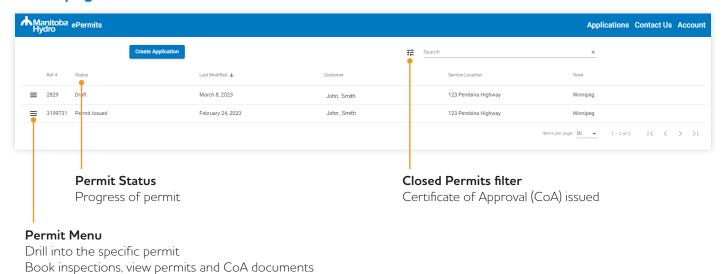


Review the summary and ensure all information and fees being charged are accurate.

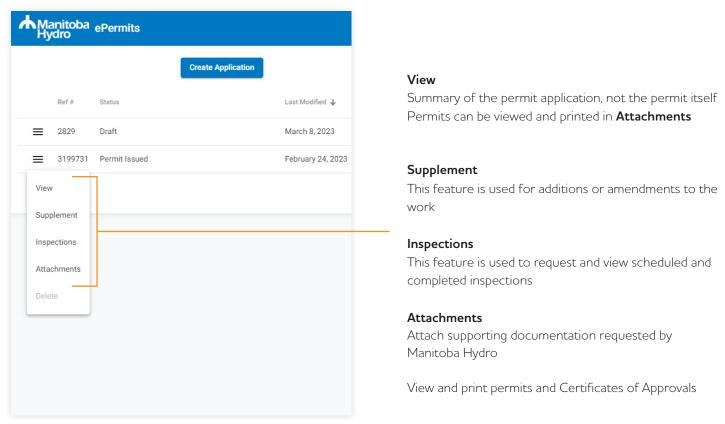
Application errors may result in longer permit approval times.

Managing your permits

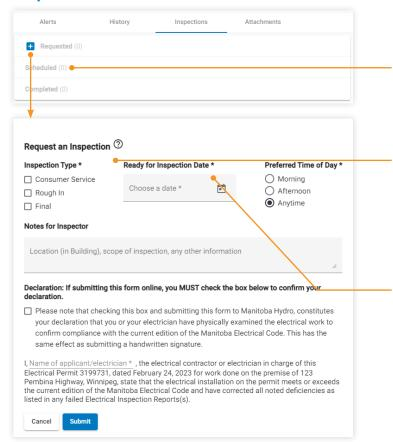
Homepage



Permit Menu



Inspections



View Scheduled Inspection

View scheduled inspections confirmed by Manitoba Hydro.

Request an Inspection

Request inspections for:

- Service
- Rough-in
- Final

Date requested is not a guarantee and is subject to inspector availability.

Confirmed when scheduled.

Attachments



Add Attachments

Manitoba Hydro may request additional documentation after initial application. Use this feature to submit to inspectors.

View Attachments

All documentation related to the application is found here.

- Approved Permit
- Certificate of Approval (CoA)
- Etc.

Questions? Concerns? Contact Us!

Email: SM-OTSRPlanning@hydro.mb.ca