

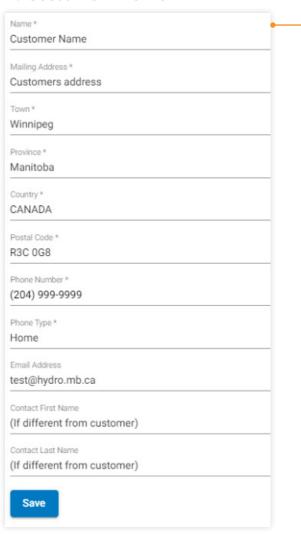
# ePermit Quick Reference Guide Self-wire Customer

| $\boldsymbol{\smallfrown}$ | •      | <u>e</u> n | te  |
|----------------------------|--------|------------|-----|
| U                          | <br>L. | -          | 1.3 |

| Creating new permit  | p2 |
|--|----|
| <ol> <li>Customer Profile</li> <li>Service Location</li> <li>Details</li> <li>Fee Schedule</li> <li>Summary</li> </ol> |    |
| Managing your permits  | p5 |
| Homepage<br>Permit Menu  |    |

# Creating a new permit

### 1. Customer Profile

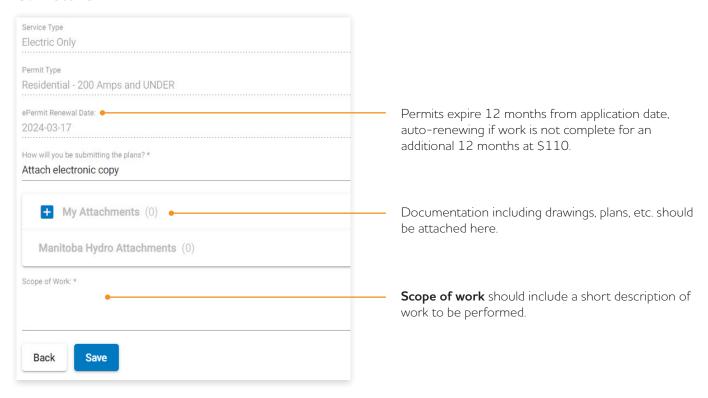


Include all information on the customer who is having the electrical work completed. The customer may have a different contact for the permit.

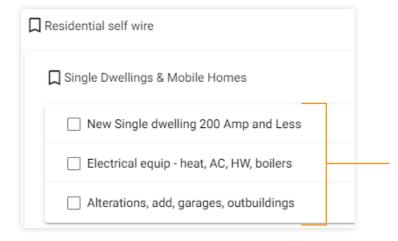
### 2. Service Location



### 3. Details



### 4. Fee Schedule



Select the fees that best apply to the permit, choices include:

#### Single Dwellings & Mobile Homes.

Rough-in, and final inspection of new single dwelling including:

- Main living area
- Lower level (basement)
- Attached/detached garages/outbuildings

#### **Electrical Equipment**

Includes installation of new electrical equipment including:


- Subpanels
- Devices
- Heating equipment/ air conditioning
- Hot water tank/ heat pump
- Level 1 car chargers
- Miscellaneous equipment

### Alterations, additions, garages, outbuildings

Includes the modification of existing electrical including:

- Renovation of existing single dwellings
- Addition of new garages or outbuildings

# 5. Summary

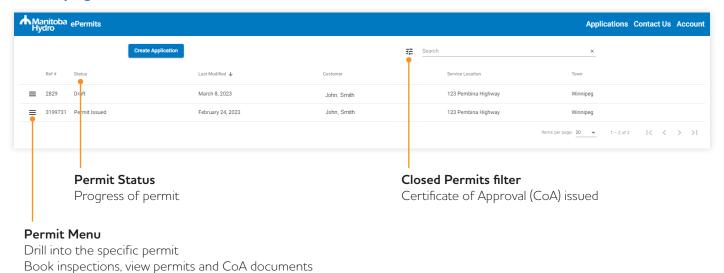


Review the summary and ensure all information and fees being charged are accurate.

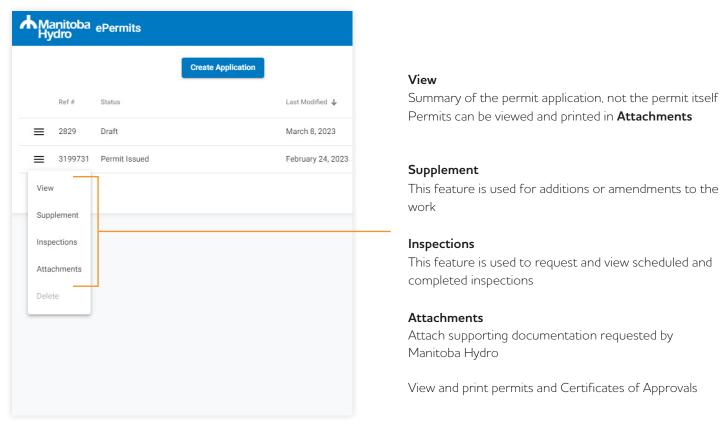
Application errors may result in longer permit approval times.

# Managing your permits

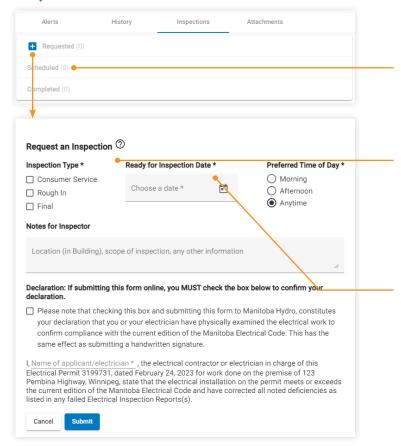
## Homepage



### Permit Menu



## **Inspections**



### View Scheduled Inspection

View scheduled inspections confirmed by Manitoba Hydro.

### Request an Inspection

Request inspections for:

- Rough-in
- Final

Date requested is not a guarantee and is subject to inspector availability.

Confirmed when scheduled.

### **Attachments**



### **Add Attachments**

Manitoba Hydro may request additional documentation after initial application. Use this feature to submit to inspectors.

### **View Attachments**

All documentation related to the application is found here.

- Approved Permit
- Certificate of Approval (CoA)
- Etc.

# **Questions? Concerns? Contact Us!**

Email: SM-OTSRPlanning@hydro.mb.ca